## Western Wisconsin Breastfeeding Coalition (WWBC) Community Assessment

Abbie Loos, RD, IBCLC La Crosse County Health Department

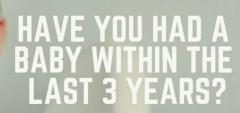


### WHY WE COMPLETED THE COMMUNITY ASSESSMENT



## HOW WE COMPLETED THE ASSESSMENT





WE WANT TO HEAR FROM YOU!

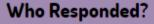
A survey in partnership with Viterbo University Dietetics Students and the Western Wisconsin Breastfeeding Coalition

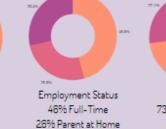
## WHAT WE FOUND


#### Western Wisconsin Breastfeeding Coalition **Community Breastfeeding Survey**

The Western Wisconsin Breastfeeding Coalition completed a community breastfeeding assessment survey in the Spring of 2019. >900 Western Wisconsin area moms completed the survey and provided information on breastfeeding support.









#### **Key Findings**

Education

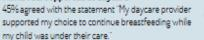
college

2 5

Ú.

20

### Moms feel supported at daycare

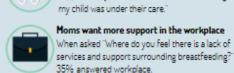


#### Moms experience challenges The biggest breastfeeding challenges reported by local moms is "difficulty latching", "milk production", and "lack of support."

Moms receive inconsistent messages 20% disagreed with the statement 1 received the same breastfeeding information from all health professionals"

Moms want increased access to IBCLC's When asked "what kinds of supports would have been most beneficial" #1 answer was "more lactation consultants."

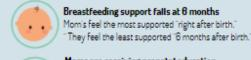
Reasons moms don't breastfeed 1) Difficulty Latching 2) Lack of Support 3) Milk Production



00

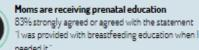
Race/Ethnicity

88% White









# WHAT'S NEXT?

### Takeaways



"I'm glad I did it and stuck with it. It took a village medical staff, friends, family, Facebook groups, etc. It is a full time job and commitment."